

MARKET DAILY

https://www.pflpetroleum.com 1865 Veterans Park Dr. Suite 303

Naples, Florida 34109 Phone: 239-390-2885 Fax: 239-949-0611 Oct 18, 2022 6:50 PM

| | Major Energy Futures | | | |
|--|----------------------|--------|--------|--|
| | | Settle | Change | |
| | Brent | 90.03 | -1.59 | |
| | Gas Oil | 1105 | 26.5 | |
| | Natural Gas | 5.745 | -0.254 | |
| | RBOB | 255.06 | -4.25 | |
| | ULSD | 399.35 | -9.17 | |
| | WTI | 82.82 | -2.64 | |

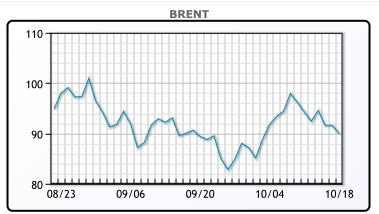
Oil prices were lower today, trading down earlier in the session and holding onto those lows. It was leaked earlier today that Biden will address the nation tomorrow and announce yet another release of crude oil from the SPR, currently at the lowest levels since 1984. Central to the president's address will be a decision for the Energy Department to and sell the last roughly 15 million of 180 million barrels from the U.S. Strategic Petroleum Reserve he had authorized for sale back in March. Biden also plans to call on the Energy Department to be prepared for more sales from what's left of about 400 million barrels in the reserve if Russia or others disrupt world markets, according to the White House. This is not likely to have much effect on fuel prices here at home, the problem is not lack of crude, but lack of refining capacity. WTI crude settled down \$2.64, or 3.1%, to \$82.82. Brent crude futures settled down

Market Commentary

Crude & Product Markets

\$1.59 or 1.7%, to settle at \$90.03.



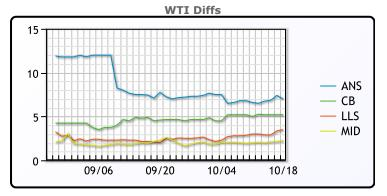


CRUDE

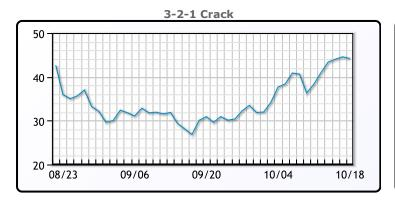
| | Last | Week Ago | Month Ago |
|-----|-------|----------|-----------|
| ANS | 89.82 | 95.95 | 92.86 |
| BLS | 88.02 | 94.35 | 89.71 |
| LLS | 86.32 | 92.35 | 87.11 |
| Mid | 85.07 | 91.35 | 87.41 |
| WTI | 82.82 | 89.35 | 85.11 |

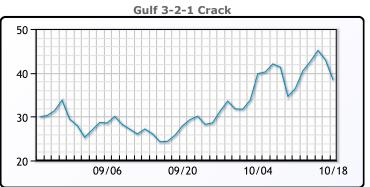
PRODUCTS

| | Last | Week Ago | Month Ago |
|-----------|--------|----------|-----------|
| Gulf RBOB | 242.06 | 262.48 | 238.19 |
| Gulf ULSD | 390.73 | 396.83 | 310.63 |
| NYH RBOB | 268.31 | 272.61 | 241.82 |
| NYH ULSD | 469.35 | 434.58 | 317.63 |
| USGC 3% | 53.63 | 57.38 | 63.38 |









NGLs

MB

| | Last | Week Ago | Month Ago |
|------------------|--------|----------|-----------|
| Butane | 95 | 99.75 | 108.375 |
| IsoButane | 102 | 113.75 | 138.375 |
| Natural Gasoline | 159.75 | 167.25 | 159 |
| Propane | 82 | 85.5 | 102.5 |

MB NON

| | Last | Week Ago | Month Ago |
|------------------|--------|----------|-----------|
| Butane | 95 | 99.75 | 108.375 |
| IsoButane | 102 | 113.75 | 138.375 |
| Natural Gasoline | 158.75 | 165.5 | 157.5 |
| Propane | 81.75 | 85.38 | 102.5 |

CONWAY

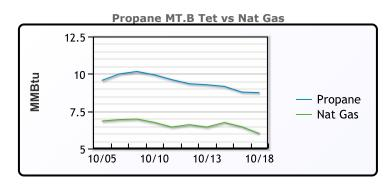
| | Last | Week Ago | Month Ago |
|------------------|-------|----------|-----------|
| Butane | 95.5 | 102.5 | 107.75 |
| IsoButane | 115 | 128 | 148 |
| Natural Gasoline | 162.5 | 169 | 162 |
| Propane | 82.75 | 86.75 | 103.125 |

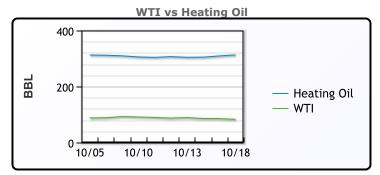
EDMONTON

| | Last | Week Ago | Month Ago |
|---------|------|----------|-----------|
| Propane | 69 | 71 | 90.5 |

SARNIA

| | Last | Week Ago | Month Ago |
|---------|--------|----------|-----------|
| Propane | 111.25 | 119 | 129.5 |





FΧ

| | Last | Change |
|------|---------|--------|
| CAD | 1.3737 | 0 |
| DXY | 112.13 | 0.091 |
| Gold | 1652.42 | 0.2 |

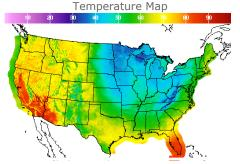
RATES

| | Last | Change |
|----------|--------|---------|
| US 2yr | 4.4286 | -0.0147 |
| US 10yr | 4.0066 | -0.0038 |
| CAN 10yr | 3.352 | -0.071 |

EQUITIES

| | Last | Change |
|---------|----------|--------|
| Nasdaq | 10772.4 | 96.6 |
| TSX | 1138.149 | 12.029 |
| S&P 500 | 3719.98 | 42.03 |

Weather Data



| City | HIGH °F | LOW °F |
|--|----------------------------|----------------------------|
| Calgary | 75 | 47 |
| Conway | 41 | 19 |
| Cushing | 54 | 36 |
| Denver | 67 | 47 |
| Houston | 68 | 58 |
| Mont Belvieu | 67 | 52 |
| Sarnia | 40 | 36 |
| Williston | 64 | 32 |
| Cushing Denver Houston Mont Belvieu Sarnia | 54 67 68 67 40 | 36 47 58 52 36 |

