



https://www.pflpetroleum.com 1865 Veterans Park Dr. Suite 303 Naples, Florida 34109 Phone: 239-390-2885 Fax: 239-949-0611 Mar 24, 2022 6:43 PM

| Major Energy Futures |         |       |  |  |  |
|----------------------|---------|-------|--|--|--|
| Settle Change        |         |       |  |  |  |
| Brent                | 119.03  | -2.57 |  |  |  |
| Gas Oil              | 1233.75 | 64.5  |  |  |  |
| Natural Gas          | 5.401   | 0.045 |  |  |  |
| RBOB                 | 338.97  | 10.8  |  |  |  |
| ULSD                 | 415.34  | 25.06 |  |  |  |
| WTI                  | 112.34  | -2.59 |  |  |  |

| Market Commentary  |
|--|
| Oil prices were lower today in a volatile session as it was reported that  |
| CPC pipeline would be up and running quicker than anticipated.             |
| Sources said oil exports would partially resume today. "Reports that       |
| the CPC pipeline would return was a big relief to the market," said John   |
| Kilduff, partner at Again Capital in New York, noting supply disruptions   |
| from pipeline shutdowns or Russian sanctions are "a big problem            |
| because we can't make up those barrels." Oil prices fell further after     |
| ICE increased margins for May Brent crude futures by 19% effective         |
| March 25, the third margin update this year. NATO is offered more          |
| military assistance to Ukraine and additional troops to its eastern flank. |
| The US SPR is now at the lowest level since 2002. WTI traded down          |
| \$2.59 or -2.25% to close at \$112.34. Brent traded down \$2.57 or         |
| -2.11% to close at \$119.03.   |

BRENT

## **Crude & Product Markets**

140

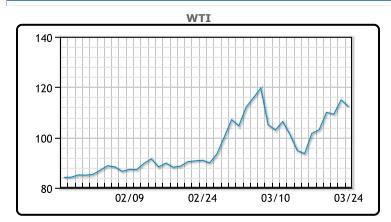
120

100

80

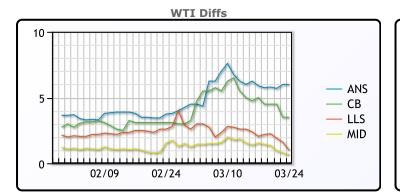
01/27

02/10



### CRUDE

|     | Last   | Week Ago | Month Ago |
|-----|--------|----------|-----------|
| ANS | 120.34 | 108.88   | 97.41     |
| BLS | 117.84 | 107.98   | 96.41     |
| LLS | 115.34 | 105.03   | 97.41     |
| Mid | 114.99 | 104.53   | 94.71     |
| WTI | 114.34 | 102.98   | 93.41     |



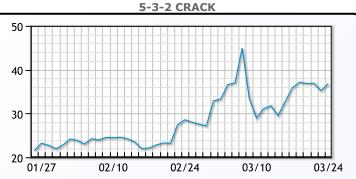
# PRODUCTS

02/24

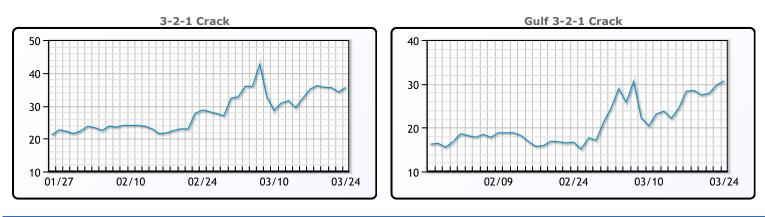
03/10

03/24

|           | Last   | Week Ago | Month Ago |
|-----------|--------|----------|-----------|
| Gulf RBOB | 332.97 | 316.41   | 266.52    |
| Gulf ULSD | 400.34 | 347.49   | 284.99    |
| NYH RBOB  | 318.97 | 304.66   | 275.35    |
| NYH ULSD  | 427.84 | 362.24   | 290.19    |
| USGC 3%   | 98.88  | 92.13    | 83.13     |



This report has been prepared by PFL Petroleum Limited personnel for your information only and the views expressed are intended to provide market commentary and are not recommendations. This report is not an offer to sell or a solicitation of any offer to buy any security. The information contained herein has been compiled by PFL from sources believed to be reliable, but no representation or warranty, express or implied, is made by PFL Petroleum Limited, its affiliates or any other person as to its accuracy, completeness or correctness. Copyright 2017 PFL Petroleum Limited. All Rights Reserved





#### MB Last Week Ago **Month Ago** 169 159.5 156.5 Butane 175.25 164.5 158.5 IsoButane 214.75 Natural Gasoline 261 247 146.5 Propane 133.5 144.5

**MB NON** 

|                  | Last   | Week Ago | Month Ago |
|------------------|--------|----------|-----------|
| Butane           | 175    | 164.5    | 158.5     |
| IsoButane        | 175.25 | 164.5    | 158.5     |
| Natural Gasoline | 265.5  | 246.5    | 215.25    |
| Propane          | 145.75 | 133.25   | 140.25    |

**FRAC SPREAD** 

40

20

0

-20

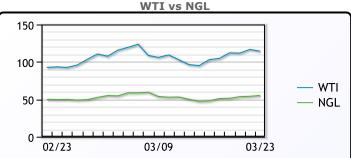
02/08

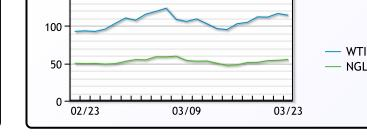


## **EDMONTON**

|         | Last  | Week Ago | Month Ago |  |  |  |
|---------|-------|----------|-----------|--|--|--|
| Propane | 117.5 | 106.5    | 120       |  |  |  |
| SARNIA  |       |          |           |  |  |  |

|         | Last   | Week Ago | Month Ago |  |  |  |
|---------|--------|----------|-----------|--|--|--|
| Propane | 161.25 | 153.5    | 172       |  |  |  |





|      | FX      |         |          | RATES  |        |         | EQUITIES |        |
|------|---------|---------|----------|--------|--------|---------|----------|--------|
|      | Last    | Change  |          | Last   | Change |         | Last     | Change |
| CAD  | 1.2525  | -0.0001 | US 2yr   | 2.1387 | 0.0426 | Nasdaq  | 14191.84 | 269.24 |
| DXY  | 98.791  | 0.169   | US 10yr  | 2.3718 | 0.0801 | TSX     | 1326.238 | 0.416  |
| Gold | 1958.96 | 1.27    | CAN 10yr | 2.395  | 0.083  | S&P 500 | 4520.16  | 63.92  |
|      |         |         |          |        |        |         |          |        |

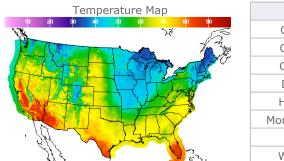
Ethane/C2

Propane/C3

Butane/C4

IsoButane/IC4 Nat Gas/C5



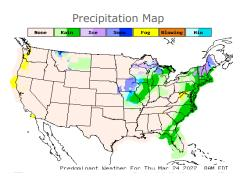


03/09

03/23

02/23

| City         | HIGH °F | LOW °F |
|--------------|---------|--------|
| Calgary      | 41      | 32     |
| Conway       | 46      | 30     |
| Cushing      | 59      | 36     |
| Denver       | 65      | 37     |
| Houston      | 68      | 53     |
| Mont Belvieu | 67      | 51     |
| Sarnia       | 46      | 40     |
| Williston    | 56      | 37     |



This report has been prepared by PFL Petroleum Limited personnel for your information only and the views expressed are intended to provide market commentary and are not recommendations. This report is not an offer to sell or a solicitation of any offer to buy any security. The information contained herein has been compiled by PFL from sources believed to be reliable, but no representation or warranty, express or implied, is made by PFL Petroleum Limited, its affiliates or any other person as to its accuracy, completeness or correctness. Copyright 2017 PFL Petroleum Limited. All Rights Reserved