



https://www.pflpetroleum.com 1865 Veterans Park Dr. Suite 303 Naples, Florida 34109 Phone: 239-390-2885 Fax: 239-949-0611 Jan 20, 2021 7:09 PM

	Major Ene	ergy Futures
	Settle	Change
Brent	56.08	0.18
Gas Oil	459.5	5.75
Natural Gas	2.539	-0.007
RBOB	154.39	0.58
ULSD	160.04	0.17
WTI	53.31	0.33

Μ	arket	Co	mm	ienta	ry	
willich	today	00	tho	hack	of	Dide

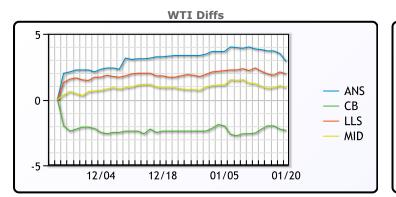
The oil market was bullish today on the back of Biden's inauguration as the new administration plans to increase stimulus and enact policy to tighten crude supply. Both things should be very positive for oil prices. "I think the Biden administration on day one is making it clear that there's a new sheriff in town and we're going to go back to policies that are pro-green energy and anti-fossil fuels," said Phil Flynn, senior analyst at Price Futures Group in Chicago. "It's going to mean higher prices and the market is starting to price in that reality. Treasury Sec Nominee Yellen also reiterated her calls for more stimulus today saying we must "act big". These comments of course had a negative effect on the dollar, which is also bullish for crude prices. WTI traded up \$.33 or .62% to close at \$53.31. Brent traded up \$.18 or .32% to close at \$56.08.

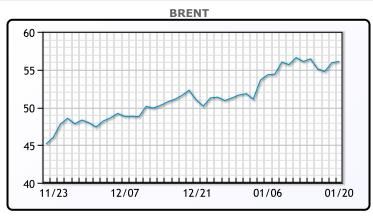
## **Crude & Product Markets**



## CRUDE

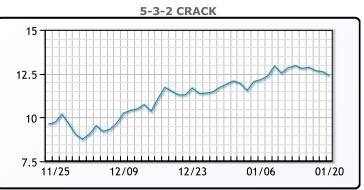
	Last	Week Ago	Month Ago
ANS	56.14	56.71	52.45
BLS	50.89	50.66	46.7
LLS	55.19	55.06	50.8
Mid	54.14	53.91	50
WTI	53.24	52.91	49.1



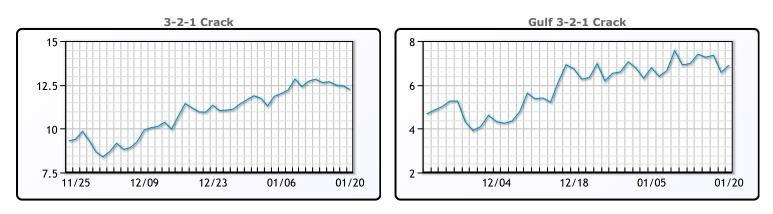


### PRODUCTS

	Last	Week Ago	Month Ago
Gulf RBOB	150.74	151.76	134.69
Gulf ULSD	154.63	154.44	146.2
NYH RBOB	155.51	156.01	140.56
NYH ULSD	159.91	159.64	151.55
USGC 3%	49.13	49.63	46.13



# This report has been prepared by PFL Petroleum Limited personnel for your information only and the views expressed are intended to provide market commentary and are not recommendations. This report is not an offer to sell or a solicitation of any offer to buy any security. The information contained herein has been compiled by PFL from sources believed to be reliable, but no representation or warranty, express or implied, is made by PFL Petroleum Limited, its affiliates or any other person as to its accuracy, completeness or correctness. Copyright 2017 PFL Petroleum Limited. All Rights Reserved





#### MB Last Week Ago **Month Ago** 84.75 92.25 66.75 Butane 85.25 92 69.75 IsoButane 124 Natural Gasoline 123.75 109.5 92.5 Propane 85.25 71.75

**MB NON** 

	Last	Week Ago	Month Ago
Butane	87.75	95	91.75
IsoButane	85.25	92	69.75
Natural Gasoline	121.5	122.75	106.5
Propane	87	87	71

**FRAC SPREAD** 

12/17

01/04

01/19

20

10

0

-10

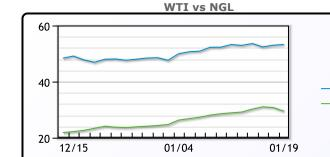
12/03



## **EDMONTON**

	Last	Week Ago	Month Ago
Propane	67	56.75	42
	SAI	RNIA	

	Last	Week Ago	Month Ago
Propane	105	101.5	81



Ethane/C2 Propane/C3 Butane/C4 IsoButane/IC4 Nat Gas/C5	40-	15	01/04	01/19	— WTI — NGL
RATES			FOUITT	FS	

	FX			RATES			EQUITIES	
	Last	Change		Last	Change		Last	Change
CAD	1.2621	-0.0015	US 2yr	0.127	0	Nasdaq	13457.25	260.07
DXY	90.47501	-0.02299	US 10yr	1.0853	0.0051	TSX	1068.938	2.212
Gold	1869.68	-2.16	CAN 10yr	0.826	0.024	S&P 500	3851.85	52.94

## Weather Data

Temperature Map	City	HIGH °F	LOW °F
	Calgary	31	16
	Conway	36	12
	Cushing	45	36
	Denver	51	31
	Houston	65	58
	Mont Belvieu	65	55
State	Sarnia	26	20
Style Contraction of the second secon	Williston	38	26

This report has been prepared by PFL Petroleum Limited personnel for your information only and the views expressed are intended to provide market commentary and are not recommendations. This report is not an offer to sell or a solicitation of any offer to buy any security. The information contained herein has been compiled by PFL from sources believed to be reliable, but no representation or warranty, express or implied, is made by PFL Petroleum Limited, its affiliates or any other person as to its accuracy, completeness or correctness. Copyright 2017 PFL Petroleum Limited. All Rights Reserved