

MARKET DAILY

https://www.pflpetroleum.com 1865 Veterans Park Dr. Suite 303

Naples, Florida 34109 Phone: 239-390-2885 Fax: 239-949-0611 Dec 29, 2020 5:41 PM

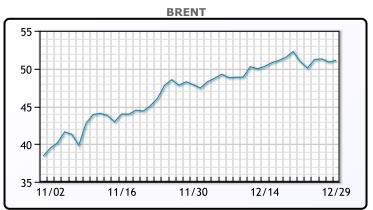
| Major Energy Futures | | | |
|----------------------|--------|--------|--|
| | Settle | Change | |
| Brent | 51.09 | 0.27 | |
| Gas Oil | 424.75 | 3.25 | |
| Natural Gas | 2.444 | -0.186 | |
| RBOB | 138.79 | -1.12 | |
| ULSD | 148.68 | -1.1 | |
| WTI | 48 | 0.46 | |

Market Commentary

Oil prices gained today with news of a possible increase to the stimulus bill supported by both President Trump and the House. Despite this it appears prices may be capped as OPEC plans on steadily increasing production rates.

Crude & Product Markets



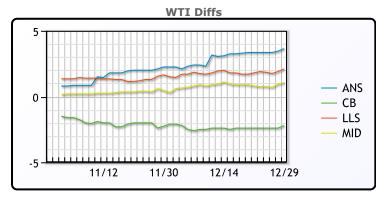


CRUDE

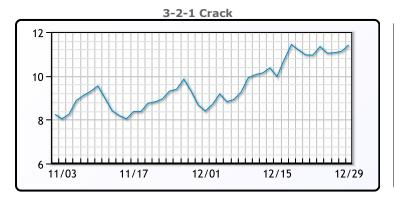
| | Last | Week Ago | Month Ago |
|-----|-------|----------|-----------|
| ANS | 51.65 | 50.25 | 47.76 |
| BLS | 45.8 | 44.5 | 43.41 |
| LLS | 50.1 | 48.8 | 47.01 |
| Mid | 49.05 | 47.65 | 45.81 |
| WTI | 48 | 46.9 | 45.51 |

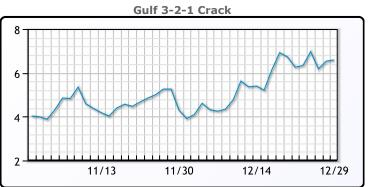
PRODUCTS

| | Last | Week Ago | Month Ago |
|-----------|--------|----------|-----------|
| Gulf RBOB | 134.46 | 129.55 | 122.23 |
| Gulf ULSD | 143.65 | 141.1 | 135.42 |
| NYH RBOB | 139.79 | 134.82 | 130.63 |
| NYH ULSD | 148.68 | 146.16 | 139.06 |
| USGC 3% | 45.63 | 44.13 | 44.38 |









NGLs

MB

| | Last | Week Ago | Month Ago |
|------------------|--------|----------|-----------|
| Butane | 75.5 | 65.5 | 64.5 |
| IsoButane | 77.5 | 68.5 | 73.5 |
| Natural Gasoline | 106.75 | 106.75 | 96.5 |
| Propane | 73 | 69 | 55.5 |

MB NON

| | Last | Week Ago | Month Ago |
|------------------|-------|----------|-----------|
| Butane | 103.5 | 88.5 | 84.5 |
| IsoButane | 77.5 | 68.5 | 73.5 |
| Natural Gasoline | 105.5 | 103.25 | 95.5 |
| Propane | 71.25 | 69.25 | 55 |

CONWAY

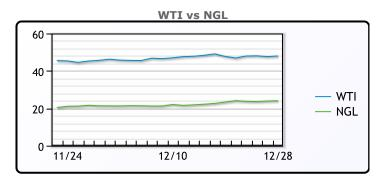
| | Last | Week Ago | Month Ago |
|------------------|-------|----------|-----------|
| Butane | 116 | 92 | 72.75 |
| IsoButane | 117 | 99 | 81 |
| Natural Gasoline | 105.5 | 103 | 93.5 |
| Propane | 69.5 | 65.25 | 52.75 |

EDMONTON

| | Last | Week Ago | Month Ago |
|---------|------|----------|-----------|
| Propane | 38.5 | 42 | 27.13 |

SARNIA

| | Last | Week Ago | Month Ago |
|---------|------|----------|-----------|
| Propane | 85 | 76.5 | 69.75 |



FΧ

| | Last | Change |
|------|---------|----------|
| CAD | 1.2818 | 0 |
| DXY | 90.01 | -0.32701 |
| Gold | 1878.39 | 0.21 |

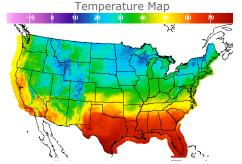
RATES

| | Last | Change |
|----------|--------|--------|
| US 2yr | 0.125 | 0.0061 |
| US 10yr | 0.9364 | 0.0133 |
| CAN 10yr | 0.711 | -0.01 |

EQUITIES

| | Last | Change |
|---------|----------|--------|
| Nasdaq | 12850.22 | -49.2 |
| TSX | 1043.86 | -5.123 |
| S&P 500 | 3727.04 | -8.32 |

Weather Data



| City | HIGH °F | LOW °F |
|--------------|---------|--------|
| Calgary | 23 | 10 |
| Conway | 27 | 7 |
| Cushing | 58 | 41 |
| Denver | 33 | 26 |
| Houston | 72 | 62 |
| Mont Belvieu | 68 | 58 |
| Sarnia | 27 | 24 |
| Williston | 24 | 12 |

