



https://www.pflpetroleum.com 1865 Veterans Park Dr. Suite 303 Naples, Florida 34109 Phone: 239-390-2885 Fax: 239-949-0611 Dec 21, 2020 6:42 PM

Major Energy Futures				
	Settle	Change	Oil price shut do	
Brent	50.91	-1.35	across	
Gas Oil	414.25	6.75	weeks a	
Natural Gas	2.705	0.005	over th Corona	
RBOB	136.04	-3.52	restrict	
ULSD	147.74	-3.56	demano traded	
WTI	47.97	-1.27	down \$	

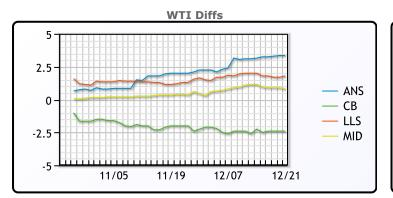
Market Commentary
Oil prices fell today as a "fast spreading new Coronavirus strain" has shut down a large swatch of the UK and led to travel restrictions across the globe. This was the biggest drop in prices for over 7
weeks as investors were quick to flee risky assets after a big run up over the last few months. "Reports of a new strain of the
Coronavirus have weighed on risk sentiment and oil. New mobility restrictions across Europe are also not helping as European oil
demand will suffer," said UBS oil analyst Giovanni Staunov. WTI traded down \$1.27 or -2.58% to close at \$47.97. Brent traded down \$1.35 or -2.58% to close at \$50.91.





CRUDE

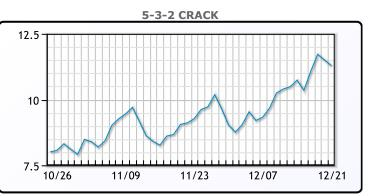
	Last	Week Ago	Month Ago
ANS	51.09	50.14	44.15
BLS	45.34	44.74	40.15
LLS	49.54	48.99	43.45
Mid	48.54	48.14	42.5
WTI	47.74	46.99	42.15



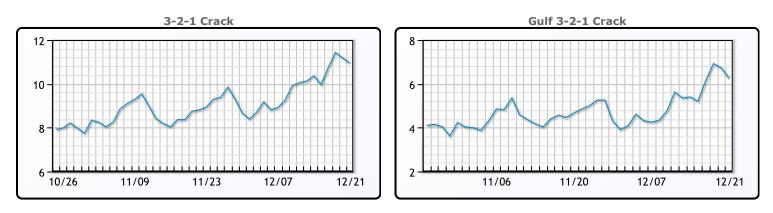


## PRODUCTS

	Last	Week Ago	Month Ago
Gulf RBOB	131.41	127.66	112.91
Gulf ULSD	142.6	141.69	126.26
NYH RBOB	136.79	132.91	119.4
NYH ULSD	147.74	145.07	128.63
USGC 3%	45.13	43.38	40.88



This report has been prepared by PFL Petroleum Limited personnel for your information only and the views expressed are intended to provide market commentary and are not recommendations. This report is not an offer to sell or a solicitation of any offer to buy any security. The information contained herein has been compiled by PFL from sources believed to be reliable, but no representation or warranty, express or implied, is made by PFL Petroleum Limited, its affiliates or any other person as to its accuracy, completeness or correctness. Copyright 2017 PFL Petroleum Limited. All Rights Reserved



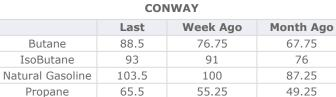


## MB Last Week Ago **Month Ago** 63.5 55.25 Butane 66 70 65.5 68.25 IsoButane 109.5 Natural Gasoline 101.25 88.25 Propane 69.875 59.5 51.375

**MB NON** 

	Last	Week Ago	Month Ago
Butane	89	82.5	75.25
IsoButane	70	65.5	68.25
Natural Gasoline	104	100.25	88
Propane	71	58.75	53

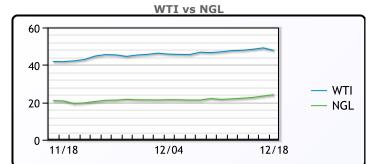
FRAC SPREAD



## **EDMONTON**

	Last	Week Ago	Month Ago				
Propane	42	27.75	26.5				
SARNIA							

	Last	Week Ago	Month Ago
Propane	81	76	69.75



	FX		RATES			EQUITIES		
	Last	Change		Last	Change		Last	Change
CAD	1.2855	-0.0002	US 2yr	0.121	0	Nasdaq	12742.52	-13.12
DXY	90.04301	0.027	US 10yr	0.9346	-0.0116	TSX	1042.4	-2.538
Gold	1880.49	3.6	CAN 10yr	0.726	-0.024	S&P 500	3694.92	-14.49

## Weather Data

Temperature Map	City	HIGH °F	LOW °F	Precipitation Map
-10 p 10 20 30 40 30 60 70 &	Calgary	32	24	None Ra <mark>in Ice Snou Fog Blowing</mark>
	Conway	36	14	
	Cushing	60	41	ALT BOSE
CT	Denver	54	34	K The States
	Houston	68	53	
	Mont Belvieu	64	50	. The the
· States	Sarnia	37	31	the former the
Stor Contraction	Williston	39	29	Predominant Weather For Mon Dec 21 202

This report has been prepared by PFL Petroleum Limited personnel for your information only and the views expressed are intended to provide market commentary and are not recommendations. This report is not an offer to sell or a solicitation of any offer to buy any security. The information contained herein has been compiled by PFL from sources believed to be reliable, but no representation or warranty, express or implied, is made by PFL Petroleum Limited, its affiliates or any other person as to its accuracy, completeness or correctness. Copyright 2017 PFL Petroleum Limited. All Rights Reserved

M	
LA	

12/04

12/18

11/18

10

5

0

-5

11/04

Ethane/C2 Propane/C3 Butane/C4 IsoButane/IC4

