

MARKET DAILY

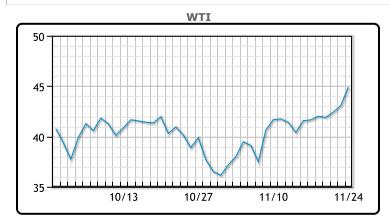
https://www.pflpetroleum.com 1865 Veterans Park Dr. Suite 303 Naples, Florida 34109 Phone: 239-390-2885 Fax: 239-949-0611 Nov 24, 2020 6:09 PM

	Major Ene	ergy Futures
	Settle	Change
Brent	47.86	1.85
Gas Oil	388.75	10.75
Natural Gas	2.775	0.061
RBOB	125.82	2.88
ULSD	135.95	2.42
WTI	44.91	1.85

Oil prices rose today to their highest levels since March on improving sentiment going into 2021. "It's a total change of vibe," said Robert
Yawger, director of the futures division at Mizuho Securities USA.
"Everything is much more positive now." WTI futures twelve months
out and beyond are now in backwardation, indicating a lack of supply
in the short term. Some investors are also cheering the nomination of
Janet Yellen to the secretary of the Treasury. The assumption is that
being a former Fed chair she would work closely with the Fed to get a
supersized stimulus package passed. Expect a big fiscal and monetary
package in 2021, especially if she can get the GOP to go along.
Traders caution though the recent rally faces headwinds should OPEC+
waver in its support of oil markets. WTI traded up \$1.85 or 4.3% to
close at \$44.91. Brent traded up \$1.85 or 4.02% to close \$47.91.

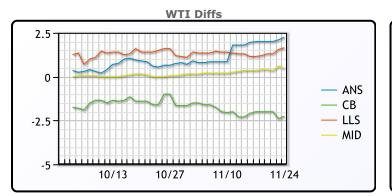
Market Commentary

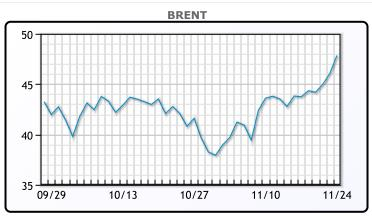
Crude & Product Markets



CRUDE

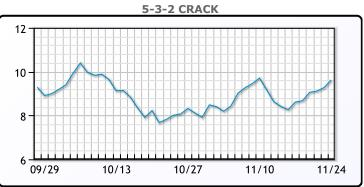
	Last	Week Ago	Month Ago
ANS	46.96	43.43	40.32
BLS	42.46	39.43	38.67
LLS	46.36	42.58	41.27
Mid	45.16	41.78	39.72
WTI	44.71	41.43	39.67



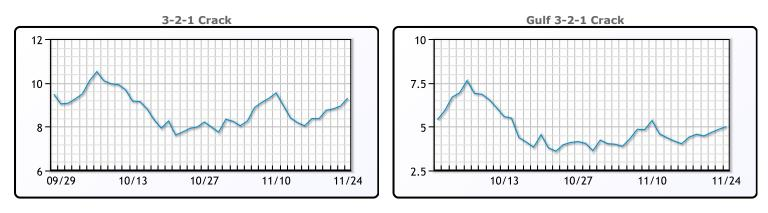


PRODUCTS

	Last	Week Ago	Month Ago
Gulf RBOB	120.6	111.72	108.93
Gulf ULSD	133.17	120.41	111.34
NYH RBOB	127.69	116.57	114.89
NYH ULSD	136.45	123.66	115.63
USGC 3%	44.13	39.88	38.88



This report has been prepared by PFL Petroleum Limited personnel for your information only and the views expressed are intended to provide market commentary and are not recommendations. This report is not an offer to sell or a solicitation of any offer to buy any security. The information contained herein has been compiled by PFL from sources believed to be reliable, but no representation or warranty, express or implied, is made by PFL Petroleum Limited, its affiliates or any other person as to its accuracy, completeness or correctness. Copyright 2017 PFL Petroleum Limited. All Rights Reserved





Last Week Ago			
	Last	Week Ago	Month Ago
Butane	63.5	69.25	61.75
IsoButane	75	72	65.25
Natural Gasoline	91.75	87.5	84.75
Propane	53.75	54.125	54

MB NON

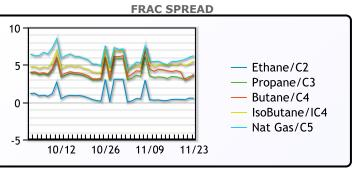
	Last	Week Ago	Month Ago
Butane	83.5	76.25	64.75
IsoButane	75	72	65.25
Natural Gasoline	94.25	86.75	85
Propane	52.63	55.38	53.5



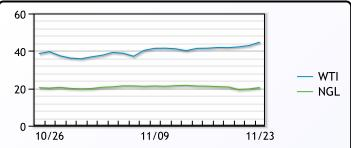
EDMONTON

	Last	Week Ago	Month Ago
Propane	25.25	25	31.25
	SAI	RNIA	

	0/1		
	Last	Week Ago	Month Ago
Propane	69.75	69.5	66.5







	FX			RATES			EQUITIES	
	Last	Change		Last	Change		Last	Change
CAD	1.2998	0	US 2yr	0.1602	0.0008	Nasdaq	12036.79	156.16
DXY	92.151	-0.354	US 10yr	0.8799	0.0262	TSX	1033.31	11.417
Gold	1807.71	0.12	CAN 10yr	0.717	0.026	S&P 500	3635.41	57.82

Weather Data

Temperature Map	City	HIGH °F	LOW °F
	Calgary	43	17
	Conway	34	22
	Cushing	58	51
	Denver	43	33
	Houston	80	65
	Mont Belvieu	75	61
· Style	Sarnia	38	31
Style Street Street	Williston	28	16

This report has been prepared by PFL Petroleum Limited personnel for your information only and the views expressed are intended to provide market commentary and are not recommendations. This report is not an offer to sell or a solicitation of any offer to buy any security. The information contained herein has been compiled by PFL from sources believed to be reliable, but no representation or warranty, express or implied, is made by PFL Petroleum Limited, its affiliates or any other person as to its accuracy, completeness or correctness. Copyright 2017 PFL Petroleum Limited. All Rights Reserved